PERTUSSIS VACCINATION



Dr. Mayan Lumandas, DPPS, DPIDSP, Msc

Pertussis Disease Progression

Disease Progression: Pertussis

Veeks											
1	2	3	4	5	6	7	8	9	10	11	12
I		1	1	I	I	I.		1	1	1	
	_										
tage 1 atarrhal S ay last 1 to	cage co	Symptoms: intagious	runny nose	e, low-grade	e fever, milo	l, occasional	cough – H	lighly			
	Stag	e 2 - Paros	kysmal Sta	ige							
			official ender	i ge extend to 10) weeks						
	Lasts	from 1-6 we	eeks; may e	extend to 10		l by "whoop"	Stag	je 3 - Con	valescent S	Stage	
	Lasts	from 1-6 we toms: fits o ; vomiting a	eeks; may e f numerous	extend to 10	ghs followed	l by "whoop" (called par-	Lasts	about 2-3	valescent S weeks; susc tions for ma	eptible to o	ther

Centers for Disease Control and Prevention. Pertussis.

Epidemiology

- Epidemic cycles have been occurring every 2 to 5 years (typically 3 to 4 years)
- 2014 global vaccination coverage with 3 doses of a pertussis-containing vaccine was estimated at 86%
- Shift age distribution of pertussis towards older age groups (adolescents and young adults) in some high income countries



Pertussis Disease Burden

2014 Global figures: 139,786 cases 89,000 estimated deaths

2015 Local figures:

(January-June 27) ■ 80 cases ■ 2 deaths

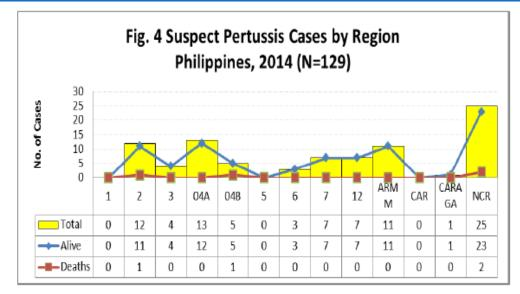
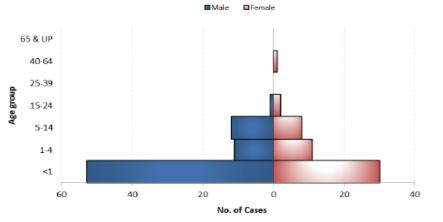


Fig. 5 Suspect Pertussis Cases by Agegroup and Sex Philippines, as of December 31, 2014 (N=129)

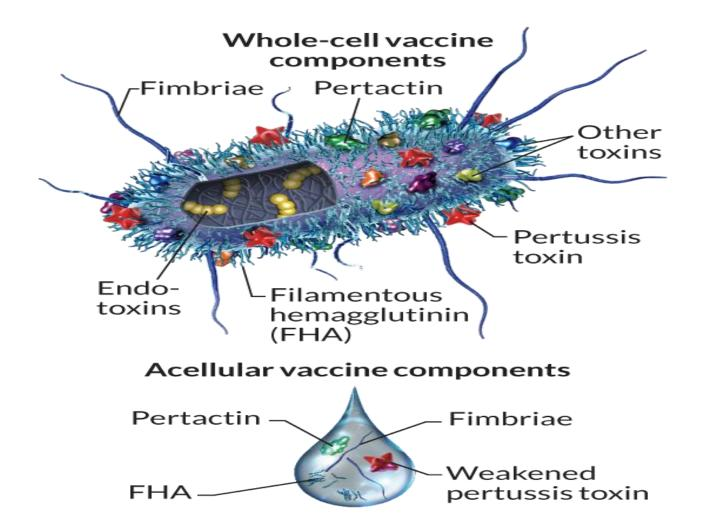


WHO Position Paper August 2015

Main Revisions:

- Replaces the position paper published in October 2010 and includes the revised guidance on the choice of pertussis vaccines published in July 2014
 - choice of pertussis vaccine whole cell pertussis (wP) or acellular pertussis (aP) vaccine – reflecting the updated guidance published in 2014
 - incorporating recent evidence on the use of additional strategies, particularly vaccination during pregnancy, for prevention of early infant mortality.

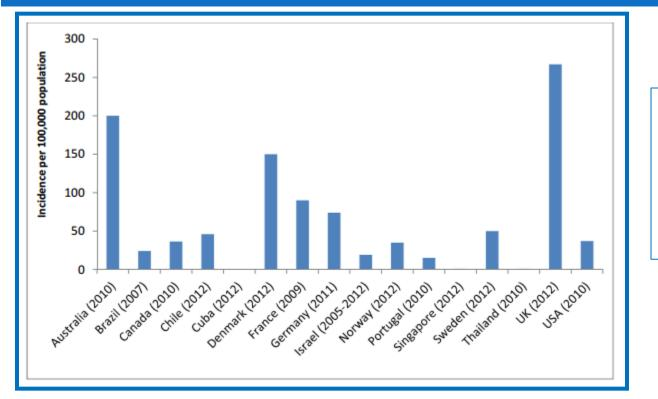
Whole cell pertussis vs acellular pertussis



Vaccine Characteristics

	Whole Cell Pertussis	Acellular Pertussis
Content	Cultures of selected B. pertussis strains that are subsequently killed, usually by heating or treatment with formalin	First aP vaccine was developed in Japan in 1981 Contain one or more of the following purified antigens: PT, FHA, PRN, and FIM types 2 and 3.
Adjuvants, Preservativ es	Contain aluminium salts as adjuvant, and some have thiomersal or phenoxyethanol added as preservatives in multidose vials	Vaccines differ in adjuvants, and the use of preservatives, such as thiomersal and phenoxyethanol
Dose	0.5 ml; anterolateral thigh of children aged <12 months and in the deltoid muscle in older age groups	0.5 ml; anterolateral thigh of children aged <12 months and in the deltoid muscle in older age groups
Schedule	Licensed for use starting at 6 weeks of age and manufacturers recommend 3 doses for the primary series and an interval of at least 4 weeks between the doses. Some manufacturers also recommend a booster dose.	Licensed for use starting at 6 weeks of age and manufacturers recommend 3 doses for the primary series with an interval of at least 4 weeks between the doses, as well as 1 or 2 booster doses

Issue #1 Pertussis Resurgence



No evidence of a broad resurgence of pertussis at the global level

Increase in cases could be attributed to a sustained decrease of vaccine coverage, variable coverage at the district level, changes in surveillance practices as well as problems with the specificity of diagnostic tests

WHO SAGE pertussis working group Background paper SAGE April 2014

Issue #2 Immunogenicity, Efficacy and Effectiveness

Whole Cell Pertussis

- Significant differences in the immune responses to various antigens have been observed with different wP vaccines
- **Published data are limited**, and much of the available information refers to vaccine formulations no longer in use
- Systematic review of the efficacy and effectiveness of pertussis vaccines included 49 randomized controlled trials and 3 cohort studies

-**pooled efficacy** of wP vaccine against pertussis disease in children was 78% Efficacy of DTwp vaccines that were evaluated ranged from 46% to 92%

• Direct effectiveness data for vaccines that are currently in use are not available

Acellular Pertussis

A randomized controlled trial comparing 3-component and 5component aP-containing vaccines with a wP vaccine concluded that the efficacies of the wP vaccine and the aP vaccines were similar against culture confirmed pertussis with at least 21 days of paroxysmal cough

Issue #3 Vaccine Safety

Whole Cell Pertussis

- Frequently associated with minor local and systemic adverse reactions (1 in 2–10 vaccinations), such as local redness and swelling, induration, fever and agitation.
 Prolonged crying and febrile convulsions are not uncommon (<1 in 100 vaccinations); hypotonic–hyporesponsive episodes are uncommon (<1 in 1000–2000 vaccinations)
- There may be quite large differences in reactogenicity between different wP products

Serious adverse events

- None of the combination vaccines has produced any adverse events that had not been observed with the individual components.
- A 2012 Cochrane review found that for both DTaP-HepB-Hib and DTwP-HepB-Hib the use of the combined versus separate vaccines did not result in an increase in the incidence of serious adverse events

Issue #4 Interchangeability of Vaccines

- The limited available data do not suggest that changing from a wP-containing to another wP-containing product, from an aP-containing to another aP-containing product, or between an aP-containing and a wP-containing vaccine has any effect on safety or immunogenicity.
 Therefore, if the previous type of vaccine is unknown or unavailable, any wP or aP vaccine
- may be used for subsequent doses, according to vaccine availability.

WHO Position Summary

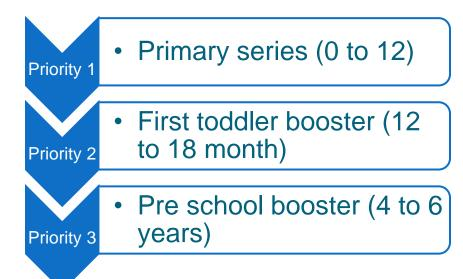
- Every country should seek to achieve early and timely vaccination initiated at 6 weeks and no later than 8 weeks of age
- □ Maintain high coverage (≥90%) with at least 3 doses of assured quality pertussis vaccine at all levels
- Protection against severe pertussis in infancy and early childhood can be obtained after a primary series of vaccination with either wP or aP vaccine

WHO Position Summary

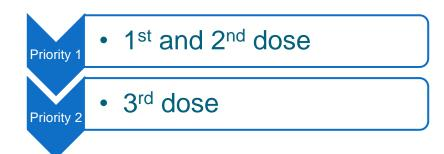
 Although local and systemic reactogenicity are more commonly associated with wPcontaining vaccines, both aP-containing and wP-containing vaccines have excellent safety records

PPS/PIDSP/PFV Position Paper on Combination Vaccine Shortage 2015

Age group prioritization



Dose prioritization within primary series



- If supply is lacking, a 2-dose regimen for the infant primary series can be used instead of 3 doses, with a 2-month interval between the 1st and 2nd dose
- It is important that infants receiving a 2-dose infant primary series receive the booster at 11-12 months of age (i.e. 2+1

PPS/PIDSP/PFV Position Paper on Combination Vaccine Shortage 2015

Vaccine Substitutions

Unavailable Vaccine	Vaccine Substitute
Dtap-IPV-HepB-Hib Primary infant series	Option 1:Dtap-IPV/Hib pentavalent + HepB standalone
	Option 2:Dtap-IPV tetravalent + Hib standalone + HepB standalone
Dtap-IPV/Hib First Toddler booster	Option 1:Dtap-IPV tetravalent + Hib standalone
DOOSIEI	Option 2: Dtap-IPV-HepB-Hib
Dtap-IPV	Option 1: Dtap + IPV standalone
Pre-school booster	Option 2: Tdap + IPV standalone
	Option 3: Td + IPV standalone

PPS/PIDSP/PFV Position Paper on Combination Vaccine Shortage 2015

